INVESTOR MEETING

February 9, 2022





/ **01** About Wavestone

/ **02** 2021/22 half-year results

/ **03** Outlook and recent news

Wavestone: independent pure player in consulting

player



9 countries

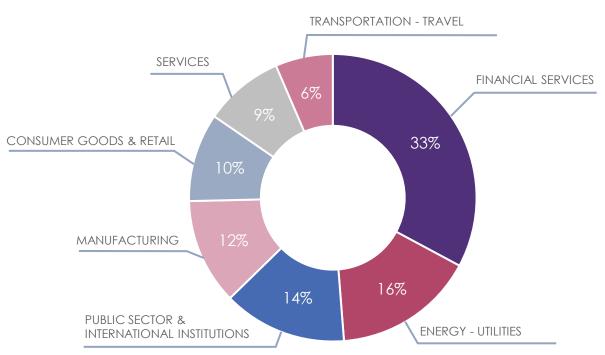
Clients who are leaders in their sectors





+3,000 employees

Distribution of revenue at September 30, 2021



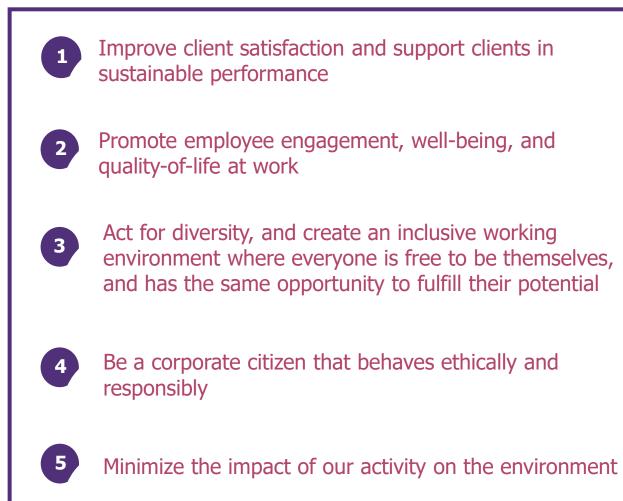
H1 2021/22 reven	ve
FRANCE	86%
INTERNATIONAL	14%

TOP-20 CLIENTS in H1 20	21/22
EDF	6%
SNCF	5%
TOTALENERGIES	5%
SOCIETE GENERALE	5%
CREDIT AGRICOLE	5%
la poste	4%
AXA	4%
BNP PARIBAS	4%
ENGIE	3%
BPCE	2%
L'OREAL	2%
STELLANTIS	2%
MINISTRY OF THE ECONOMY	2%
UGAP	2%
Sanofi	2%
MINISTRY OF THE ARMED FORCES	2%
ALLIANZ	2%
LEGAL & GENERAL	1%
GROUPAMA	1%
SAINT GOBAIN	1%



Our ambition: to be a responsible and citizen company

Our commitments





AGENDA

/ **01** About Wavestone

/ **02** 2021/22 half-year results

/ **03** Outlook and recent news

High operating margin of 14.6% in H1 2021/22

Consolidated data (in €m) Limited review	H1 2021/22 (6 months)	H1 2020/21 (6 months)	Change	2020/21 (12 months)	
Revenue	217.8	186.8	+17%	417.6	
EBIT	31.8	14.3	+122%	53.3	
EBIT margin	14.6%	7.7%		12.8%	
Amortization of client relationships	(0.7)	(0.7)		(1.5)	
Other operating income and expenses	(0.9)	(0.1)		(8.5)	related to the acquisition costs of
Operating income	30.1	13.5	+123%	43.3	 Everest Group's consulting practice and why innovation!
Cost of net financial debt	(0.5)	(0.6)		(1.1)	
Other income and expenses	(0.3)	(0.6)		(1.5)	
Income tax expenses	(8.7)	(5.3)		(15.3)	including (€1.3m) in CVAE
Group share of net income	20.7	7.0	+198%	25.4	→ including +€0.8m in tax credits
Net margin	9.5%	3.7%		6.1%	

Solid increase in self-financing capacity, but a rise in WCR

Consolidated data (in €m) Limited review	H1 2021/22 (6 months)	H1 2020/21 (6 months)	2020/21 (12 months)
Self-financing capacity before net financial debt and tax expenses	34.3	20.1	67.0
Tax paid	(7.8)	(10.5)	(17.0)
Change in WCR	(22.8)	9.2	20.8
Net cash flow from operations	3.5	18.8	70.8
Net cash flow from investments	(7.1)	(0.5)	(0.8)
of which fixed asset acquisitions	(0.2)	(0.5)	(0.7)
of which changes in scope	(7.1)	-	_
Net cash flow from financing operations	(15.4)	(38.7)	(47.2)
of which dividends paid	(4.6)	-	-
of which sales (acquisitions) of company shares	(2.0)	0.1	0.1
of which loans received net of repayments	(4.2)	(34.1)	(38.3)
of which repayments of lease liabilities	(4.1)	(4.1)	(7.8)
Change in cash and cash equivalents	(19.1)	(20.4)	22.8

8

Net cash position of €16.9m at September 30, 2021

Consolidated data (in €m)	09/30	03/31	Consolidated data (in €m)	09/30	03/31
Limited review	2021	2021	Limited review	2021	2021
Non-current assets	215.4	212.6	Shareholders' equity	221.8	206.1
of which goodwill	168.2	162.0	of which minority interests	0.0	0.0
including rights to use leased	19.4	21.0	Financial liabilities	52.1	56.2
assets Current assets		145.8	of which less than one year	8.2	8.2
of which trade receivables	131.4	125.7	Lease liabilities	25.1	30.3
Cash and cash equivalents	69.0	88.0	Non-financial liabilities	136.9	154.0
TOTAL ASSETS	435.9	446.5	TOTAL LIABILITIES	435.9	446.5

Net cash : €16.9m

compared with €31.8m at March 31, 2021

9

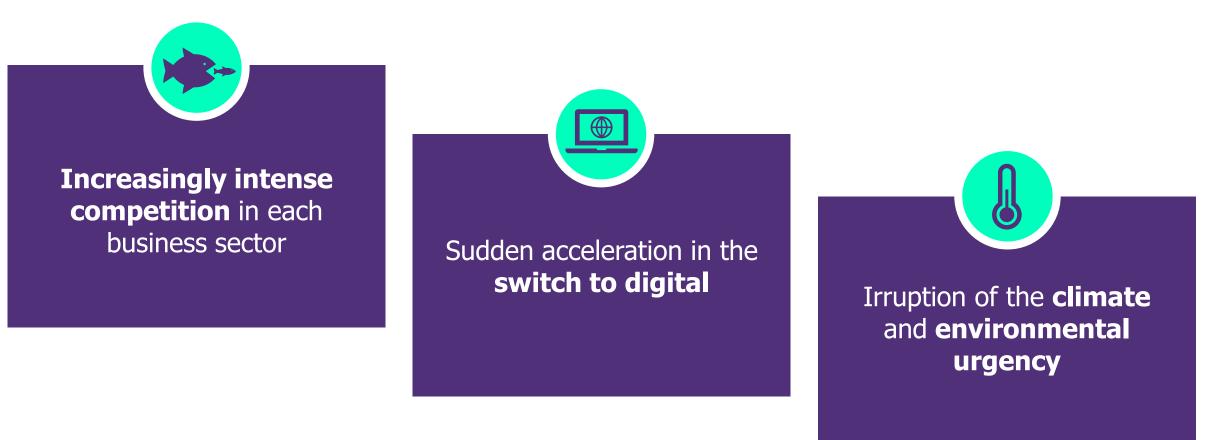
AGENDA

/ **01** About Wavestone

/ **02** 2021/22 half-year results

/ **03** Outlook and recent news

Profound changes at the source of major transformations



Wavestone's ambition, as expressed in its *Impact* strategic plan: to become the privileged partner of the major organizations facing these challenges Impact: a new impetus for Wavestone, built on three key pillars





Ambitions for 2025



Replicating Wavestone's success in France on an international scale

Revenue growth of 9% in Q3 2021/22

Revenue In €m - unaudited consolidated data	2021/22	2020/21	Total variation	<i>Change at constant</i> <i>scope</i> ¹ <i>and on a</i> <i>constant forex basis</i>
Q1	115.2	94.4	+22%	+21%
Q2	102.6	92.4	+11%	+9%
Q3	122.3	111.8	+9%	+7%
9-months	340.2	298.5	+14%	+12%

⁽¹⁾ excluding Everest Group *consulting*, consolidated since 05/01/2021 and why innovation!, consolidated since 11/01/2021.

/ Revenue totaled €340.2 over the nine-month period: up 14% – equivalent to 12% organic growth

> working day impact of +1.0% over the period

Consultant utilization rate and prices in line with annual ambitions

	2021/22 (9 months)	20	20/21 fiscal yea (12 months)	ır
Consultant utilization rate	77%		71%	
Average daily rate	€849		€842	
Order book	4.1 months		4.1 months	

high consultant utilization rate over the nine-month period – above the 75% normative level

strongly-positioned sales prices; slightly higher than the previous year

increase of +€6 linked to the integration of Everest Group *consulting* and why innovation!

sustained levels of order intake at the end of 2021; business momentum remaining excellent

Recruitment momentum maintained

/ Staff turnover rate 17% at the end of December (on a rolling 12-month basis)

- > vs. 15% at September 30, 2021, and 11% over the previous fiscal year
- rate expected to be in the middle of the range 15% to 20% for the 2021/22 fiscal year

/ Recruitment plan in line with the objective strengthened in December

> over 900 gross hires now being targeted over the 2021/22 fiscal year, compared with 800 initially

/ 3,624 employees at December 31, 2021

> compared with 3,476 at September 30, 2021; and 3,453 at March 31, 2021



Acquisition of NewVantage Partners in the US

/ A niche consultancy specializing in data strategy

> advises blue-chip clients, including several Fortune-200 companies

/ Consolidating Wavestone's position in the US

> recognized expertise in data strategy, a key topic in the Impact strategic plan

/ Details of the purchase

- > acquisition of 100% of the share capital of NewVantage Partners
- > acquisition price: total in the range \$2.7m to \$3.9m (~€2.4m to €3.5m), depending on the company's results over the next 12 months
- > financed entirely in cash from Wavestone's own funds

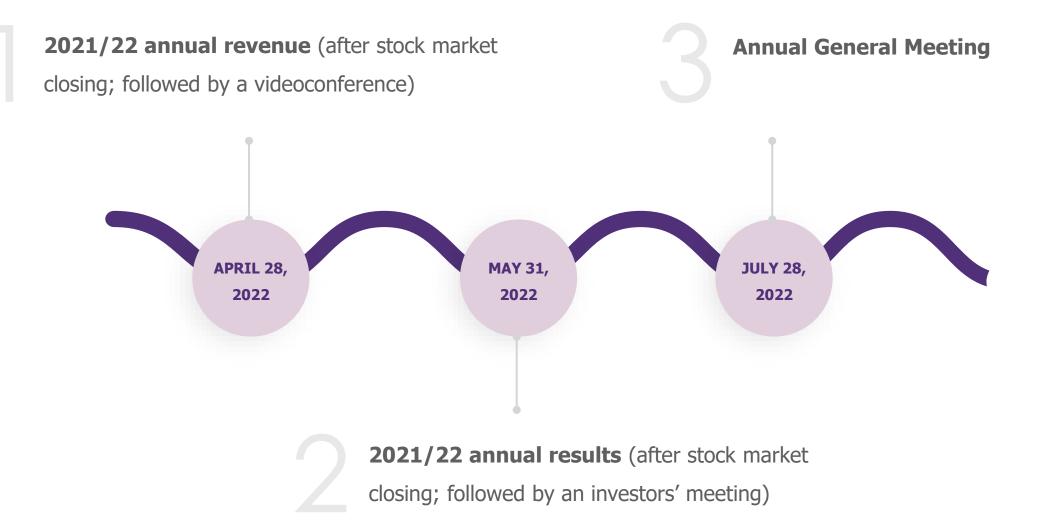


2021/22 annual objectives confirmed

- / Slight reduction in consultant utilization rate expected in Q4
 - > cumulative impact of many new starters since September 2021
 - > increased levels of sick leave in recent weeks, linked to the continuing Covid-19 situation
- / Confidence in achieving the annual objectives strengthened at the beginning of December
 - > performance indicators solid over the fiscal year
 - > future project visibility and business-development results remain excellent moving into Q4



Financial agenda





Pascal IMBERT CEO

Laurent STOUPY CFO pascal.imbert@wavestone.com

laurent.stoupy@wavestone.com

wavestone.com @wavestone_